




UNIT PLANS

UNIT 0003 | 0004 | 0005 | 0006 | 0008 | 1004 | 2103 | 2104 | 2105 | 2106 | 2108 | TOWER SUITE A | B | UPPER PH A | B | LOWER PH A | B

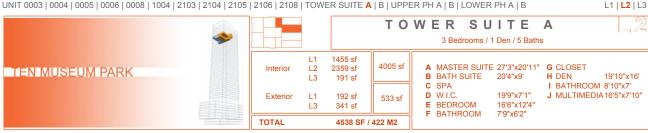


L1 | L2 | L3



UNIT PLANS

UNIT 0003 | 0004 | 0005 | 0006 | 0008 | 1004 | 2103 | 2104 | 2105 | 2106 | 2108 | TOWER SUITE A | B | UPPER PH A | B | LOWER PH A | B








UNIT 0003 | 0004 | 0005 | 0006 | 0008 | 1004 | 2103 | 2104 | 2105 | 2106 | 2108 | TOWER SUITE A | B | UPPER PH A | B | LOWER PH A | B

TOTAL

TOWER SUITE 3 Bedrooms / 1 Den / 5 Baths A A/C TERRACE 13'1"x8'9" TERRACE 18'8"X16'6"

L1 | L2 | **L3**





4538 SF / 422 M2

C VITALITY POOL 12'X6'4"